


# So you want to design and build a building with OSB (Oriented Strand Board)...

- You want to make sure this building lasts a LONG time, avoiding moisture related problems
- Most of the time, it doesn't matter what type of OSB you use
- But sometimes it will matter and will make the difference between a wall working and failing





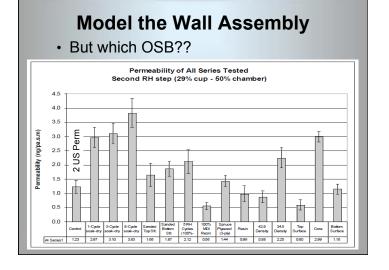
### So how will you know when you need to know more about the OSB?

- If the wall assembly is new, different, in a new climate or of a "problematic type"
- Then model it (eg. WUFI hygrothermal simulation) and make sure you have the best material data possible
- Otherwise: garbage in = garbage out

# As a wise Building Scientist once said...

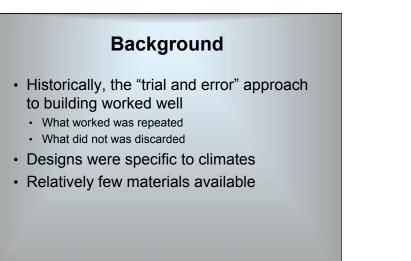
"Building materials do not fail. When building materials are assembled together and deleterious microclimates are created, it is the hand that has designed and assembled the materials that has failed!"

(J.Timusk)



### **Presentation Topics**

- Background
- Research steps
- OSB Manufacturing and Variables
- Rationale for mill made panels
- Description of lab testing
- Significant findings





- After WWII
  - Rapid change
  - Increase in moisture related problems
- Timing coincided with advent of
  - Vapour barriers, sheet goods (plywood) increasing use of thermal insulation
- · Increased air tightness and indoor rh
- Reduced drying potential in assemblies

- Globalization and economic prosperity soon made things worse:
  - New imported building designs
  - High efficiency furnaces and electric heating
  - Acceleration in development /availability
     of new building materials



Trial and error method no longer possible
Need quick and accurate prediction of enclosure performance
However, predictions only as good as the assumptions / material data
OSB is one such material

# Oriented Strand Board (OSB)

- Structural wood composite material used for roof, floor and wall sheathing in wood frame construction
- Also used for rim joists, I-beam webs and SIPs



- OSB evolved from waferboard ("Aspenite" or "chip board"), which was first made by MacMillan Bloedel in Hudson Bay, Saskatchewan in 1963
- Al Owens in 1981 changed wafers into strands by modifying their aspect ratio so they could be "oriented" like the veneers in plywood

- Commonly produced in 4'x8' sheets
- Thickness from ¼" to over 2"
- North American production in 2012 was 17 billion square feet 3/8" basis worth \$7.62 Billion U.S. (Natural Resources Canada)
- 2/3 of the production was in the U.S. and 1/3 in Canada

# Why OSB?

- · Less expensive than plywood
- · Can engineer the properties
- Environmental
  - Made from fast growing underutilized species (eg. Poplar, Aspen, Southern Pine)
  - Can use insect or forest fire killed trees, smaller, crooked or otherwise less useable trees
  - Higher recovery factor/less waste than plywood

### **Rationale for Work**

In order to predict / model hygrothermal performance of building enclosures and assemblies with OSB, need to know:

- Water Vapour Permeance/Permeability
- Water Vapour Sorption

# **Current State of the Art**

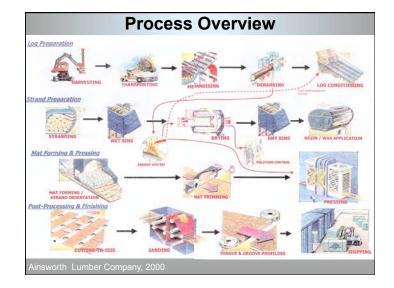
- Little known of the effects of the OSB manufacturing parameters on permeance and sorption
- No investigation into effects of moisture exposure history (material data based on "virgin" osb)

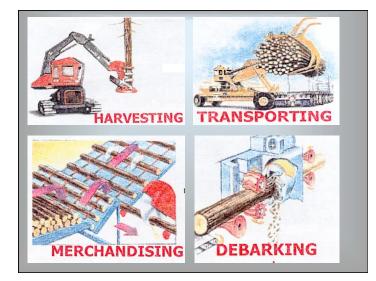
# Research Steps

- One-day mill trial conducted to manufacture study panels at the Ainsworth 100 Mile House OSB mill (British Columbia, Canada)
- Test specimens prepared (component layers, RH cycled and water-soaked specimens)
- Water vapour permeance and sorption laboratory testing (three years)
- Test results analyzed, hygrothermal modeling (WUFI) investigations done using material data conclusions drawn

### OSB Manufacturing Process and Variables

- Made from
  - Hardwoods: Aspen, Poplar, Birch
  - Softwoods: Southern Pine, Lodgepole Pine and others
- Strands bonded with a synthetic resin under heat and pressure
  - Phenol formaldehyde (PF), powder or liquid
  - Methylenediphenyl diisocyanate (MDI), liquid
  - Wax (emulsified or slack wax)





















# How Much Resin and Wax?

#### Surface Layers:

6% liquid phenol formaldehyde (PF) resin, (3% on solids basis) 1.8% emulsified wax, liquid basis (0.9% on solids basis)

#### Core Layer:

2% methylenediphenyl diisocyanate (MDI) resin 0.6% emulsified wax, liquid basis (0.3% on solids basis)



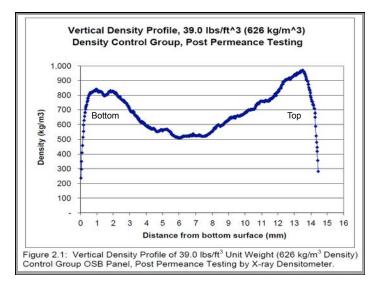
### Forming

- OSB typically has 3 layers
  - Top layer oriented in machine direction
  - Core layer in X-machine direction
  - Bottom layer oriented in machine direction
- Changing ratio and orientation changes
   parallel and perpendicular MOE and MOR











	Amsworth	Amsworth	
	ALIO A		BCR
NITS WATEL	BOT PTS AND MARTING AND	NO BOARD MAN PRANK AND DREN	Instronting
MILE AND		ALTER DEPENTED STRAND EDAW	Non of the second





## Rationale for Manufacturing Test-Panels in an OSB Mill

- Laboratory made panels do not accurately represent mill made panels (internal gas pressures, temperatures, heat transfer etc.)
- All experimental panels from this study represent what could be commercially available
- Author had access for one day to mill (one hour production valued at \$10,000) where he had six years OSB research and development experience.

### Mill Trial Variables

Low	Medium	High
554	626	689
Standard	High	100% MDI**
3.0	4.25	4.25
2.0	4.0	4.25
Standard	Sanded top	
Unsanded	surface only	
	554 Standard 3.0 2.0 Standard	554         626           Standard         High           3.0         4.25           2.0         4.0           Standard         Sanded top

#### Mill Constants

Wax addition %: surface 1.8%, core 0.6% Target thickness: 0.430" (11 mm) Pressing time: 153 seconds

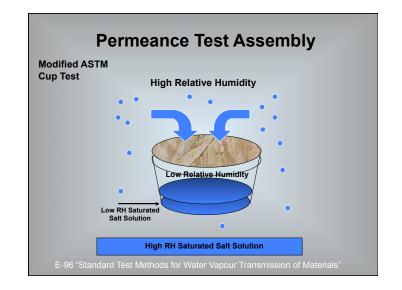
# Laboratory Testing

- Mill trial panels shipped from OSB mill in 100 Mile House, BC to Toronto
- Water vapour permeance and sorption testing conducted in the Building Science lab at the University of Toronto

### Temperature and Relative Humidity Controlled Test Chamber





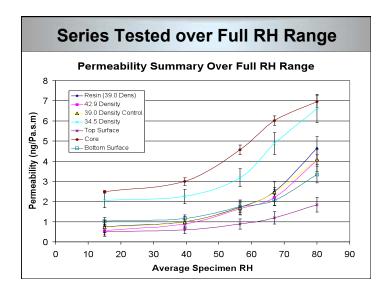


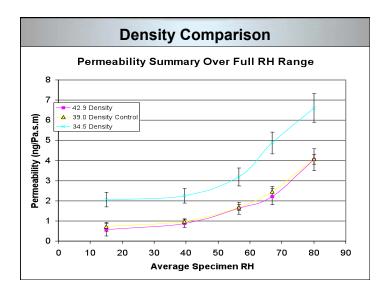
28 2 1 1 1 1 1 1 1 1 1 1 1 1 1 1 1 1 1 1	50 29 イ イ イ イ イ イ イ イ イ イ イ イ イ イ イ イ イ イ	60 53 √ √ √ √ √ √ √ √ √ √ √ √	70 64 V V V V V V V V V V V V V	85 75 1 1 1 1 1 1 1 1 1 1 1 1 1 1 1 1 1 1	
4		2 2 2 2 2 2 2	× × × ×	N N N N	
4		2 2 2 2 2 2 2	× × × ×	N N N N	
4		1 1 1	√ √ √		
4		N N	۲ ۲	۰ ۱ ۱	
4		1	v	1	
4		4	1	۸ 	
	ار ار ار ار				
	1				
	V				
					-
	1				
	V				
	V				
	N				
	V				
	V				
	V				
	1				
				4 4 4 4	4

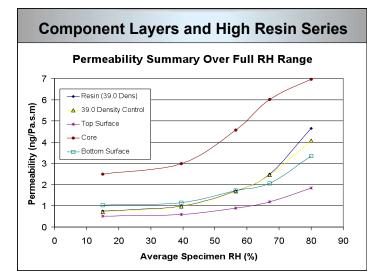


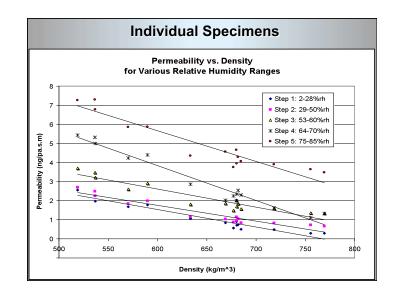
Group / Variable	Full Thickness Discs # of Specimens	Slices # of Specimens	Planer Shaving # of Specimens
Resin (high resin)	3 (A, B, C)	10	
42.9 (688.6 kg/m <sup>3</sup> ) Density	3 (A, B, C)	10	
39.0 (626.0 kg/m <sup>3</sup> ) Density	3 (A, B, C)	10	
34.5 (553.8 kg/m <sup>3</sup> ) Density	3 (A, B, C)	10	
39.0 (626.0 kg/m <sup>3</sup> ) Density Oven Dried Before Test		10	
39.0 (626.0 kg/m³) Density Top Surface Layer		10	5
39.0 (626.0 kg/m <sup>3</sup> ) Density Core Layer		10	5
39.0 (626.0 kg/m³) Density BottomSurface Layer		10	5
100% MDI Resin		10	
Red Cedar		5	
Pine		5	
Spruce Plywood		5	

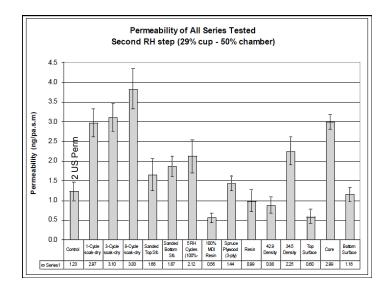


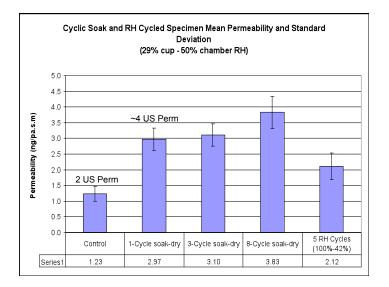




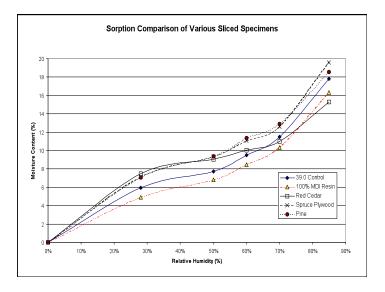


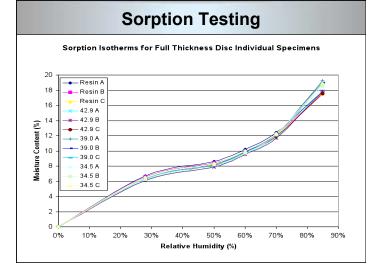






- The large increase in permeability with RH cycling perhaps most significant finding
  - Almost guaranteed that OSB will experience high RH or liquid water exposure during transport, storage or service life
  - With permeability increase of 1.7 to 3.1 times over unexposed control, basing performance predictions on virgin condition makes little sense.

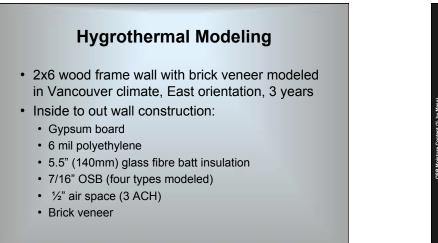


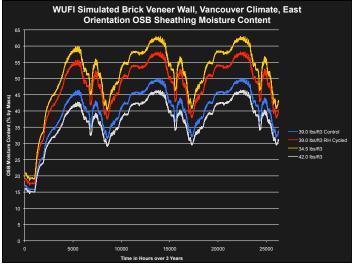


# Hygrothermal Modeling

- Modeled with WUFI Pro 5.1, a one dimensional transient heat and mass transfer model
- New OSB materials were created based on the existing 650 kg/m<sup>3</sup> OSB in the WUFI material database using the material data generated experimentally (Sorption, permeance, density, porosity)

#### Timusk







Timusk